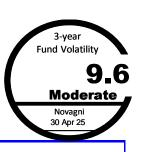


# **ASN Equity 5**

May 2025



Low (RM)

0.9871

0.9871

0.9871

0.8192

0.8192

Yield (%)

2.94%

2.89%

2.83%

2.99%

3.49%

#### Novagni Category **FUND OVERVIEW** EQUITY: MALAYSIA **Investment Objective** To generate a reasonable level of capital appreciation and income distribution to the unit holders through a diversified Benchmark portfolio of investments. 80% FBM 100 and 20% Maybank 12-Months Fixed Deposit **Potential Investor** As at 30 April 2025 ASN Equity 5 is suitable for: **Total NAV** RM483.73 million Seek capital appreciation 457.00 million units **Unit in Circulation** Have high risk tolerance NAV per unit RM1.0585 Understand the risks of investment

## **MARKET REVIEW**

As at end April 2025, the fund reported an annualised return of 7.81%, over a 5-year basis, outperforming its benchmark's 2.92% return.

Global markets moved into a positive trend in April, with the FTSE All-World Index rising to 1.07%. Year-to-date, global markets have rebounded to a positive performance with a slight gain of 0.05%. Europe was the best performing region in April, with the FTSE Europe Index surged by 4.50%. The highest performing country index for the month was FTSE Mexico Index at 12.93%. Conversely, the worst performing country index was the FTSE Turkey Index, finishing the month down at -6.79%. Malaysia's KLCI rose by 26.57 index points during the month, registering a positive performance of 1.76%. Within the size segments of the FTSE Bursa Malaysia EMAS Index, KLCI was the best performer in the FTSE Bursa Malaysia Index Series, overshadowing the poor performance of FTSE Bursa Malaysia Mid 70 Index of -2.03%. The FTSE Bursa Malaysia EMAS Index climbed 0.53%. The top ten constituents of the FTSE Bursa Malaysia KLCI account for 66.73% of the index, as compared to 44.90% for FTSE Bursa Malaysia EMAS Index and 15.70% for the FTSE Bursa Malaysia Small Cap Index. Consumer Discretionary was the best performing sector in the FTSE Bursa Malaysia KLCI Index, registering 19.15% with Communication Services being the second-best performer at 10.14%. Conversely, Materials was the worst performing sector followed by Financials, at -1.03% and -0.17% respectively. With an index weighting of 40.86% and 6 constituents, Financials is the largest industry in the FTSE Bursa Malaysia KLCI. This compares to a weight of 30.53% and 11 constituents in the FTSE Bursa Malaysia EMAS Index. Industrial Goods & Services is the largest industry in the FTSE Bursa Malaysia Small Cap with an index weighting of 16.52% and 38 constituents.

#### Source: Novagni Analytics and Advisory Sdn Bhd

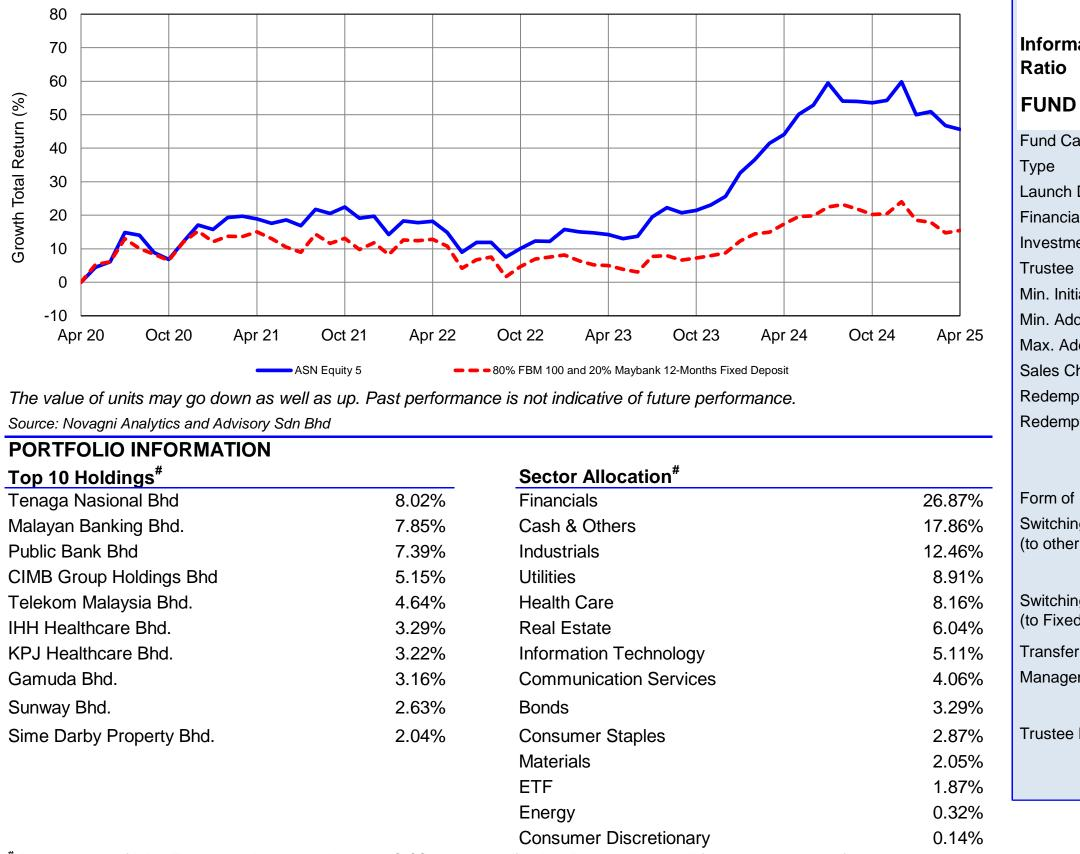
#### FUND PERFORMANCE

#### Fund and Benchmark Performance

	Cumulative Returns (%)					Annualised Returns (%)		
	6 months	1 year	3 years	5 years	Since Inception	3 years	5 years	Since Inception
Fund	-5.13	1.05	23.24	45.67	27.86	7.21	7.81	3.79
Benchmark	-3.97	-1.58	2.33	15.49	-3.80	0.77	2.92	-0.59

Source: Novagni Analytics and Advisory Sdn Bhd

#### 5 Years Growth Total Return from 30 April 2020 to 30 April 2025



2020 3.10 Source: Novagni Analytics and Advisory Sdn Bhd

**Income Distribution Declared** 

### **RISK ANALYSIS**

High/Low NAV per unit

3 month

6 month

1 year

3 year

5 year

Year

2024

2023

2022

2021

High (RM)

1.1263

1.1700

1.2129

1.2129

1.2129

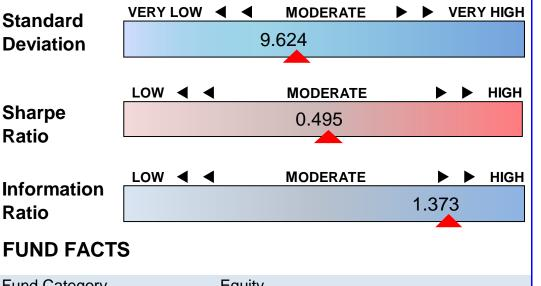
Net (sen per unit)

3.29

2.61

2.34

2.85



Fund Category	Equity
Туре	Growth
Launch Date	24 September 2018
Financial Year End	30 September
Investment Manager	Permodalan Nasional Berhad
Trustee	AmanahRaya Trustees Berhad
Min. Initial Investment	RM10
Min. Additional Investment	RM1
Max. Additional Investment	Unlimited
Sales Charge	Up to 5.0% of the NAV per unit
Redemption Charge	Nil
Redemption Period	Within seven (7) business days upon receipt of repurchase request as disclosed in the Guidelines on Unit Trust Funds.
Form of Investment	Cash/cash equivalent
Switching Fee (to other Variable Price funds)	Difference between sales charge of the Funds switched out, subject to a minimum charge of RM25 per transaction
Switching Fee (to Fixed Price funds)	Nil
Transfer Fee	Up to RM15 per transaction
Management Fee	1.0% p.a. of the NAV, calculated and accrued daily
Trustee Fee	Up to 0.07% p.a. of NAV, calculated and accrued daily

<sup>#</sup> As percentage of NAV. The sector allocation is based on GICS sector classification. Please note that all figures are subject to frequent changes on a daily basis.

Source: Amanah Saham Nasional Berhad

Where a distribution is declared, investors are advised that following the distribution, the NAV per unit will be reduced from cum-distribution NAV to ex-distribution NAV.

Based on the Fund's portfolio returns as at 30 April 2025, the Volatility Factor (VF) for this Fund is 9.6 and is classified as "Moderate" (source: Novagni). "Moderate" includes funds with VF that are above 9.185 but not more than 11.980. The VF means there is a possibility for the Fund in generating an upside return or downside return around this VF. The Volatility Class (VC) is assigned by Lipper based on quintile ranks of VF for qualified funds. VF is subject to monthly revision and VC will be revised every six months. The Fund's portfolio may have changed since this date and there is no guarantee that the fund will continue to have the same VF or VC in the future. Presently, only funds launched in the market for at least 36 months will display the VF and its VC.

The Master Prospectus of ASNB dated 1 February 2020, the First Supplementary Master Prospectus dated 20 October 2021, the Second Supplementary Master Prospectus dated 1 April 2023, the Third Supplementary Master Prospectus dated 31 December 2024, the Prospectus of ASN Imbang (Mixed Asset Balanced) 3 Global dated 16 September 2020, the First Supplementary Prospectus of ASN Imbang (Mixed Asset Balanced) 3 Global dated 1 April 2023, the Third Supplementary Prospectus of ASN Imbang (Mixed Asset Balanced) 3 Global dated 1 April 2023, the Third Supplementary Prospectus of ASN Imbang (Mixed Asset Balanced) 3 Global dated 1 December 2023, the Prospectus of ASN Equity Global dated 1 April 2023, the Third Supplementary Prospectus of ASN Imbang (Mixed Asset Balanced) 3 Global dated 1 December 2023, the Prospectus of ASN Equity Global dated 1 December 2023, the Prospectus of ASN Equity Global dated 1 December 2023, the Prospectus of ASN Equity Global dated 1 April 2023, the Prospectus of ASN Equity Global dated 1 December 2023, the Prospectus of ASN Sukuk dated 25 November 2022, the First Supplementary Prospectus of ASN Sukuk dated 1 April 2023 and the Second Supplementary Prospectus of ASN Sukuk dated 1 September 2024 ("Prospectuses"), have been registered with the Securities Commission Malaysia ("SC").

Please read and understand the content of the Prospectuses together with the Product Highlights Sheets which are available at the ASNB website (www.asnb.com.my), branches and agents. The unit will be issued upon receipt of the registration form referred to and accompanying the Prospectuses. Before investing, please consider the risk of investing as well as the fees and charges involved. Unit prices and distribution payable, if any, may go down as well as up. The past performance of a fund should not be taken as indicative of its future performance.

Investors who wish to know the key features of a specific unit trust fund of ASNB may request the Product Highlights Sheet issued by ASNB at any office of ASNB, agents and website.

ASNB Customer Service Centre Tel: 03-7730 8899 Email: asnbcare@asnb.com.my Website: www.asnb.com.my